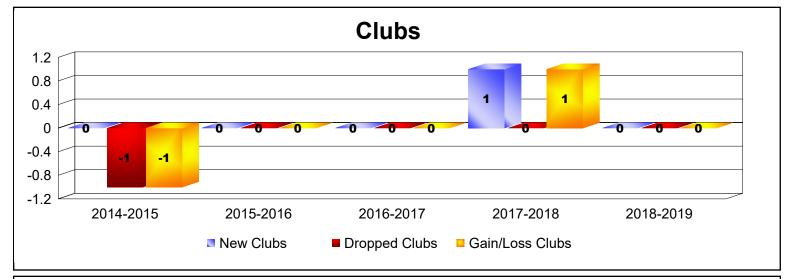
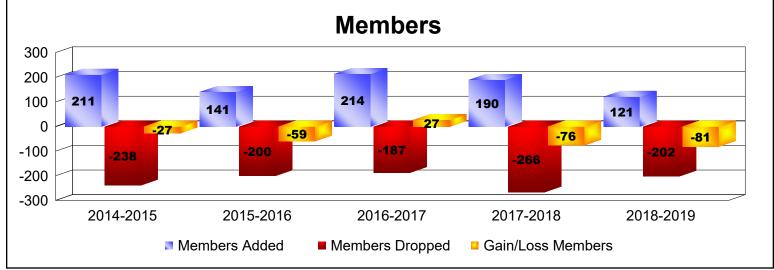
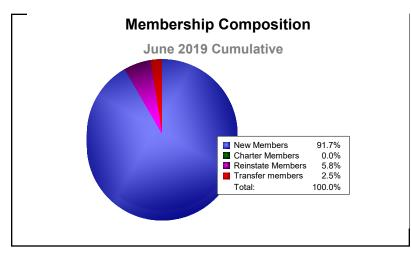
District LC 6

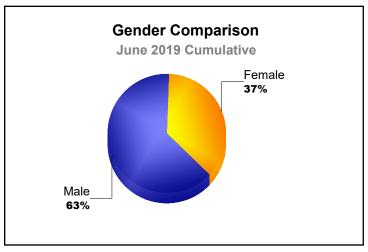
As of June 2019 Cumulative

Year	New Clubs	Dropped Clubs	Gain/ Loss Clubs	New Members	Charter Members	Reinstate Members	Transfer Members	Total Member Added	Total Members Dropped	Gain/ Loss Members
2014-2015	0	-1	-1	178	1	31	1	211	-238	-27
2015-2016	0	0	0	132	0	5	4	141	-200	-59
2016-2017	0	0	0	208	0	6	0	214	-187	27
2017-2018	1	0	1	149	25	9	7	190	-266	-76
2018-2019	0	0	0	111	0	7	3	121	-202	-81
Average	0	0	0	156	5	12	3	175	-219	-43









MBR0065 Page 1 of 1 10/23/2019 1:29:17PM